Wiltshire Community Area Joint Strategic Needs Assessment (CAJSNA) 2024

www.wiltshireintelligence.org.uk/cajsna/

Public Health Intelligence Team, Wiltshire Council





Main points of this presentation:

- Introduction to the Community Area Joint Strategic Needs Assessment (CAJSNA) 2024
- Producing the CAJSNA
- 10 themes
- 140+ indicators
- Census dashboard
- Infographics
- Next steps



What is the Community Area Joint Strategic Needs Assessment?

Brings together information from a range of sources to provide useful insight and actionable intelligence about our 18 Community Areas.

Provides information on local demographics, needs and strengths.

Aims to support local decision-making at Community Area level.

Not been rewritten since COVID-19 pandemic.

Last one published in 2020.



Producing the Community Area Joint Strategic Needs Assessment

The 2022 Wiltshire Health and Wellbeing JSNA identified 3 key strategic priorities for Wiltshire:

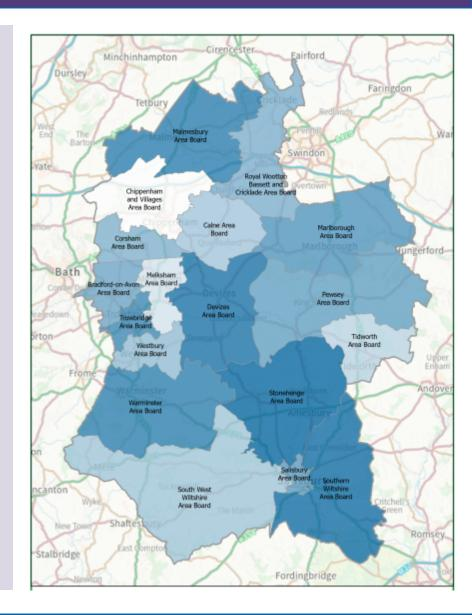
- Ageing Population
- Mental and Emotional Wellbeing
- Cost of Living

These priorities informed the production of the CAJSNA infographic packs.

Directorates and external partners were involved in the selection of indicators, and in the provision of data and insight.

Resident survey to increase community engagement (closes in May).



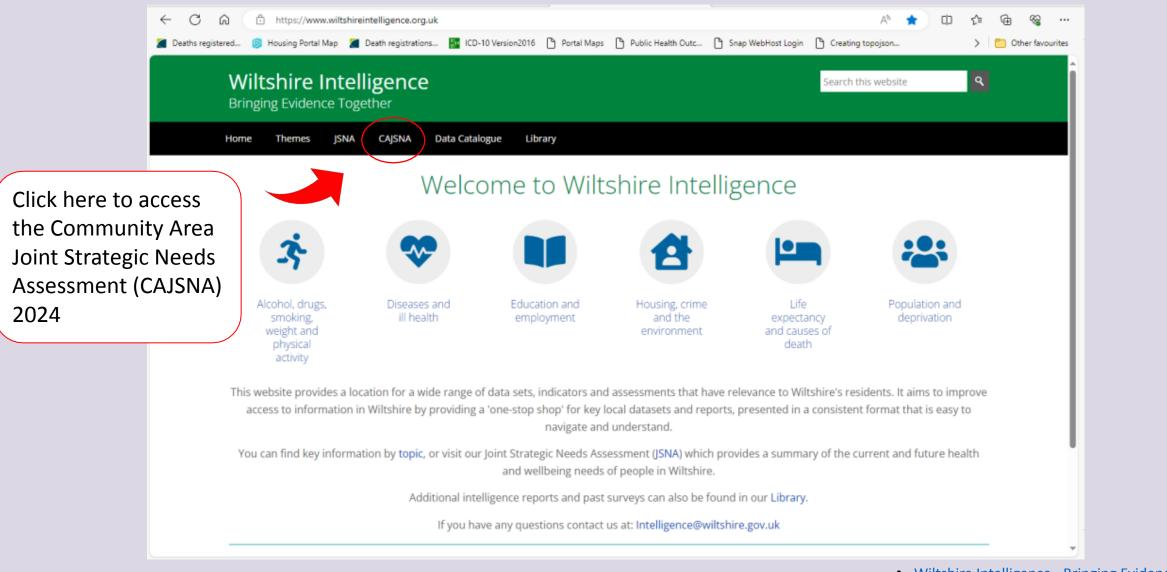


Wiltshire Council









<u>Wiltshire Intelligence - Bringing Evidence Together</u>



	Wiltshire Intelligence Search this website Search this website Search this website Bringing Evidence Together	Î
	Home Themes JSNA CAJSNA Data Catalogue Library	
	Health	Use this button to
	supplements the Wiltshire 2022 Joint Strategic Needs Assessment that was produced to support the development of a local joint Health and Wellbeing Strategy, and is intended to help local communities to understand their health and wellbeing issues and to develop community-led work to improve health outcomes.	return to the main CAJSNA webpage
• т	Here you can find indicators on overall general health, life expectancy, specific health conditions and illnesses, as well as on physical activity. The CAJSNA information is primarily shown in interactive charts. These allow the user to hover over them and show extra detail within a tooltip, as well as the ability to remove indicators by deselecting them from the legend. General health Life expectancy Use the title or the + sign to open the accordions and view the indicators in each section	
	Hypertension + Coronary heart disease +	
	Dementia +	
	Diabetes +	•

<u>CAJSNA 2024 - Health Wiltshire Intelligence</u>



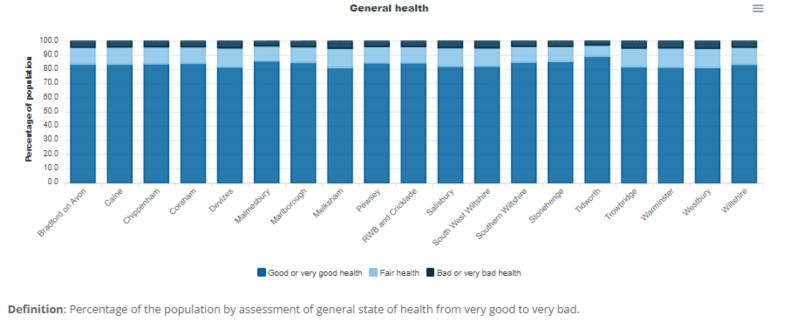
General health

General health

Self-reported health is an important indicator when considering health across Wiltshire. The 2021 Census asked each respondent to evaluate their own health on a five-point scale, either as "Very good", "Good, "Fair", "Bad", or "Very bad".

In Wiltshire, the percentage of those in "Very good" or "Good" health is 83.6%, while 4.2% reported being in "Very bad" or "Bad" health. The chart below provides us with a breakdown by Area Board, allowing us to see where there are higher proportions of self-reported good or bad health.

It should be noted that the 2021 Census was undertaken during the COVID-19 pandemic, which could have influenced how someone perceived their own health at that time.



Data source and time period: Office for National Statistics, 2021 Census Table TS037 - General health. March 2021.

. .

Descriptive commentary

CAJSNA 2024 - Health Wiltshire Intelligence

Data visualisation (usually bar charts)



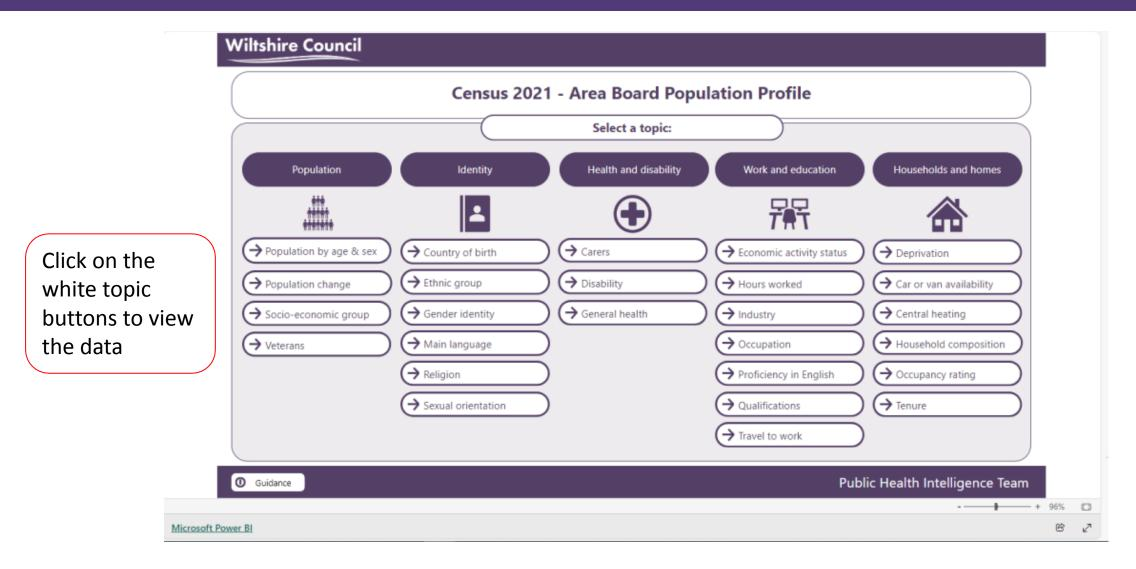
Definition, data source (inc. link if public), and timeframe

Wiltshire Council



<u>CAJSNA 2024 - Population Wiltshire Intelligence</u>



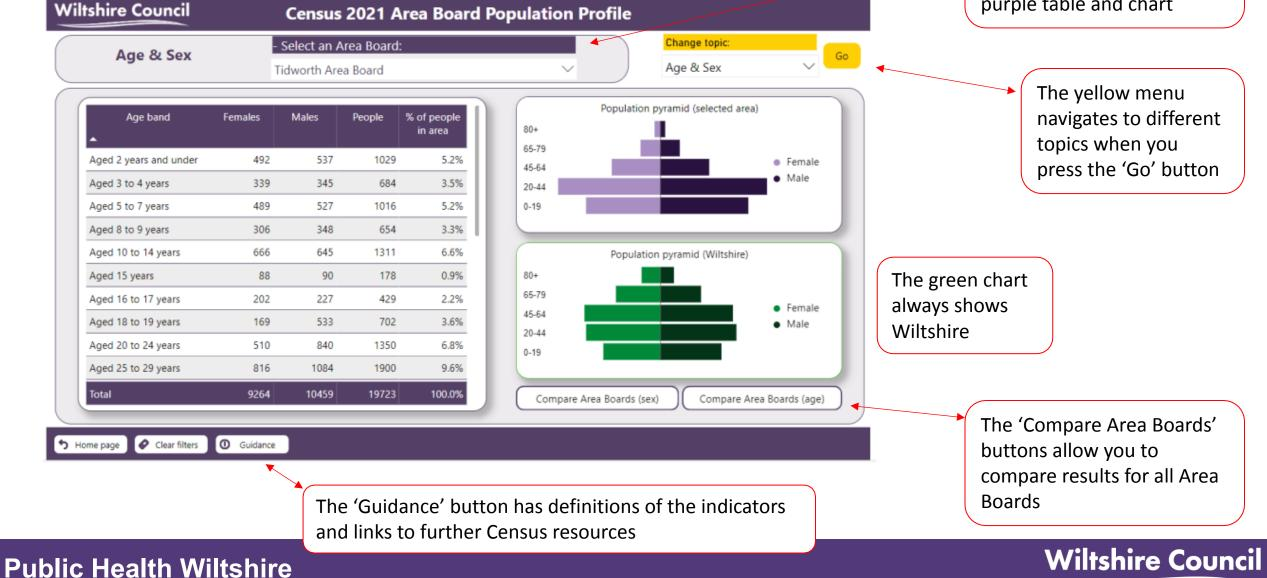


CAJSNA 2024 - Population Wiltshire Intelligence





Use the purple 'Select an Area Board' menu to choose which area is shown in the purple table and chart



Wiltshire CAJSNA 2024

Bradford on Avon Community Area Summary Data Pack Throughout the data pack, if viewing online:



Click on this icon to navigate to the CAJSNA Wiltshire Intelligence website



Click on this icon to view the data sources and references for the indicators



Public Health Wiltshire











Wiltshire Council

CAJSNA 2024 - Bradford on Avon Wiltshire Intelligence

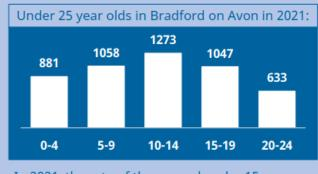


Children and young people in Bradford on Avon community area

Children and young people

Supporting and improving life chances for children and young people is key to the future of Wiltshire. Providing families with access to services that meet their needs at an early stage is crucial to making sure every child and young person has the best possible start in life.


Understanding our younger population



In 2021, the rate of those aged under 15 years providing **unpaid care** in Bradford on Avon was 95.7 per 10,000 people. The rate for Wiltshire was 96.3 per 10,000.

Public Health Wiltshire

9.2% of children aged under 16 in this area live in a **low-income family**, compared with 12.7% in Wiltshire.

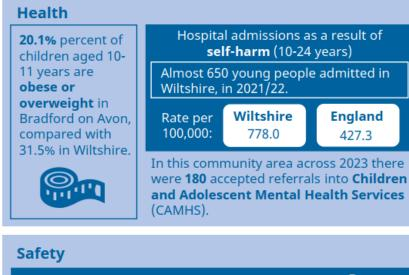


19.2% of pupils aged 4 to 18 years old in this community area in 2023 have **special** educational needs.

Rate of unemployment (but actively seeking work) in 16 – 24 year olds Bradford on Avon 868.4 743.3

per 10,000

per 10,000



Across the last three years, **29.8** per 10,000 under 18-year-olds in this area were in treatment for **substance misuse**, compared with 29.6 per 10,000 in Wiltshire.

Crimes involving persons	Bradford on Avon 15.4	Knife crimes involving	Bradford on Avon 1.0
under 18	Wiltshire	under 18	Wiltshire
years old	15.5	year olds	2.3
(2018 – 2022)	Per 10,000 people	(2018 – 2022)	Per 10,000 people

Wiltshire Council

Wiltshire Council

Next Steps

- Community engagement
- Resident survey
- Wider promotion
- Collecting feedback
- Using feedback for future improvement



Thank You